Guidelines for World Educational Service(WES)

SIGN IN:

Web link: https://apps.veltech.edu.in/clique/



Step 2: Enter the Login Credentials

Login ID: Official Organisation E-mail ID


Password: Default Password is Registration Number



Step 3: If you forget the **Login ID**, then click Know Your ID



Step 4: Then type your student/staff **ID number**



After that it will display the Login ID.




FORGET PASSWORD:

Step-1:Type your Login ID; then it will show the forget password link.



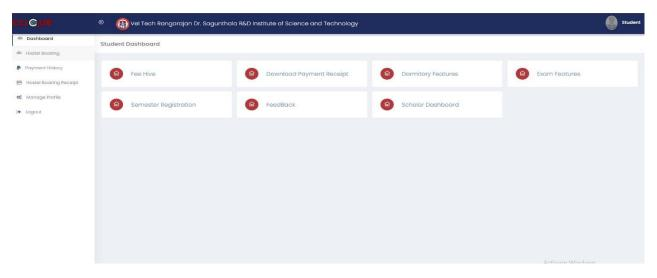
Step-2:Again Type your Login ID



After entering the login ID, click Send Password.

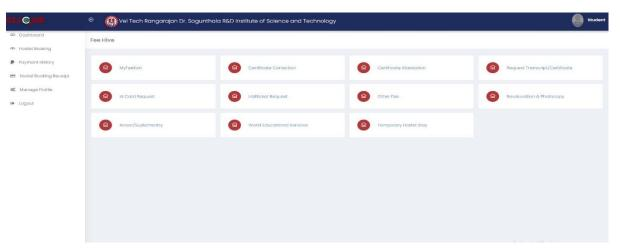
World Educational Service(WES) Fees Payment:

Dashboard

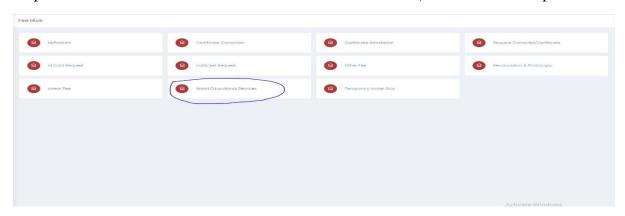


Fee Hive:

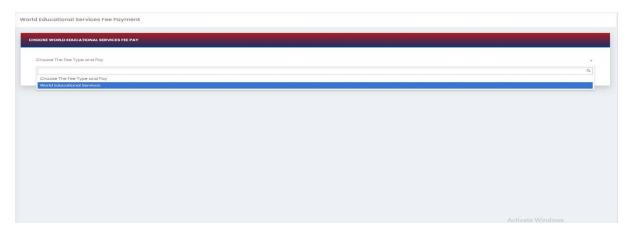
Click FeeHive, and it shows different types of fees.



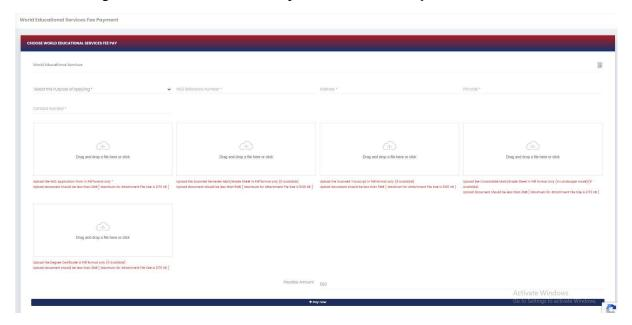
Step-1: The student needs the World Educational Service Fee, then choose this option.



Step-2:Choose WES Fee

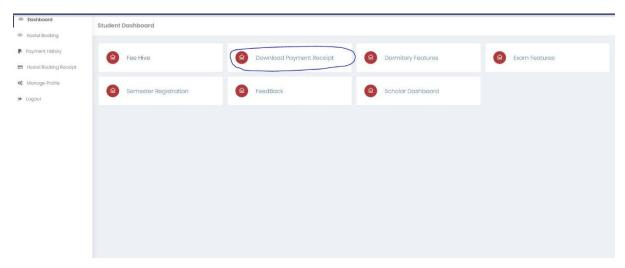


After choosing, it will show the form, complete it, and click Pay now.



After completing the payment, you can download the Receipt.

Dashboard



Click download button

